

	2		2410	· ·				<i>y</i> <i>''</i>	
L	Condition:								
	Spur	Clute	ch Bell/Spring/Shoe		Tire	s/ Inner/ Wheel		Body	Fuel
	Т	T0.9		Blue HD	Tires : Inner:	Compounds Wheel:	:		

Differential Setup

	Front	Center	Rear
Diff Gear type	STD • LSD	STD • LSD	STD • LSD
Diff Oil wt			

Shock Set-up Silicone Oil Brand:

	Front		Rear	
Shock Type				
Shock Piston B = Black W = White T = Taper	φ	Х	φ	Х
Oil	#		#	:
Spring				

mm

o

Ride Height

Front Rear mm mm



Rehound

Suspension Rebound

(with suspension fully extended)

Front	Rear	
mm	mm	

Camber Angle

Froi	nt	Rear		
+	o	+	0	
-		-		

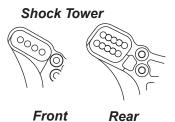


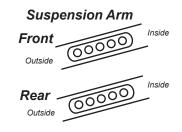
Front Suspension



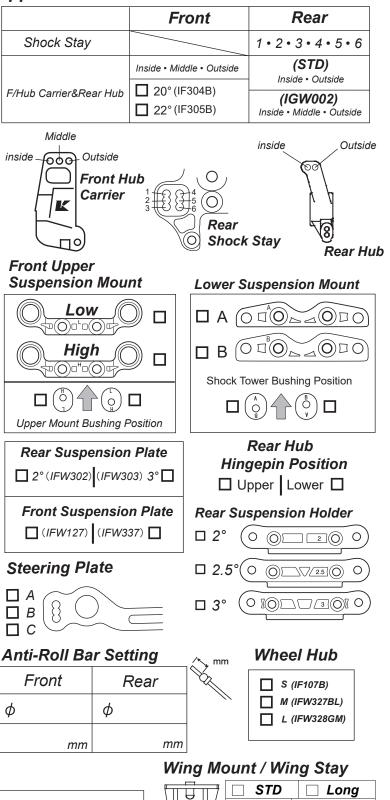
Wheelbase				
Indicates the total width of spacers installed fore and aft of the rear hubs.	Front Side	mm		
	Rear Side	mm		

Shock Mounting Positions





Upper Link/Arm Position



STD

8

□ A □ B □ C

ЖМето